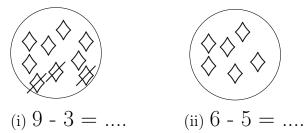
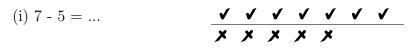
1. Complete these calculations



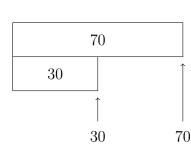
2. Complete these calculations




- (ii) 8 2 = ...  $\checkmark \checkmark \checkmark \checkmark \checkmark \checkmark \checkmark \checkmark$
- 3. Complete this calculation.

You may use either diagram to help you.

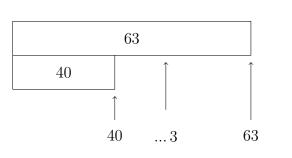
- (i) 7 4 = ...  $\checkmark \checkmark \checkmark \checkmark \checkmark \checkmark \checkmark$
- 4. Complete this calculation  $6 4 = \dots$
- 5. Complete the calculation 70 30 = .....You must show your workings out.

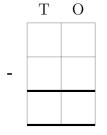




	70	
30		

- 6. Complete the calculation 90  $50 = \dots$
- 7. Complete the calculation 63 40 = .....You must show your workings out.

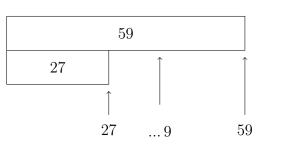




	60	3
40		

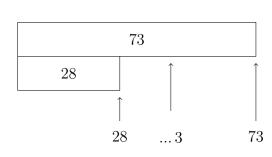
8. Complete the calculation  $58 - 30 = \dots$ 

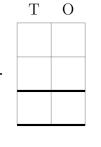
9. Complete the calculation 59 - 27 = .....You must show your workings out.



	Т	Ο	
-			20

- 10. Complete the calculation  $79 26 = \dots$
- 11. Complete the calculation 73 28 = .....You must show your workings out.

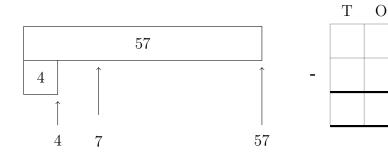




	70		3
		10	3
20			8

- 12. Complete the calculation  $92 58 = \dots$
- 13. Complete the calculation 57  $4 = \dots$

You **must** show your workings out.



4

14. Complete the calculation  $29 - 5 = \dots$