

1. Here is a rectangle.



Work out the perimeter of the rectangle.

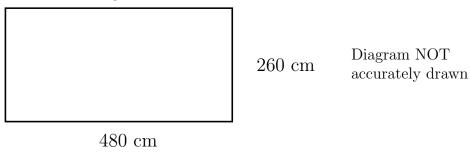
2. Here is diagram of a piece of forest land, which is in the shape of a rectangle.



Work out the perimeter of the forest land.

 $\ldots \ldots km$

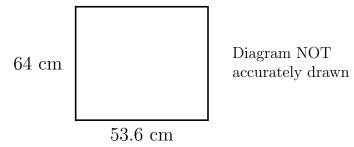
3. Work out the perimeter of this rectangle.



..... cm

4. Here is a diagram of a fish pond.

The fish pond is in the shape of a rectangle.



Work out the perimeter of the fish pond.

 $\ldots \ldots cm$

Answers 1) 19 2) 39.2 3) 1480 4) 235.2