1. Here is a rectangle.

Diagram NOT accurately drawn			2.8 cm
	6	$7  \mathrm{cm}$	

Work out the perimeter of the rectangle.

2. Here is diagram of a piece of forest land, which is in the shape of a rectangle.





Diagram NOT accurately drawn

15.7 km

Work out the perimeter of the forest land.

 $\ldots \ldots km$ 

3. Work out the perimeter of this rectangle.



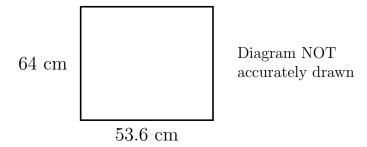
 $260~\mathrm{cm}$ 

Diagram NOT accurately drawn

. . . . . . . . . . . . . . . . cm

4. Here is a diagram of a fish pond.

The fish pond is in the shape of a rectangle.



Work out the perimeter of the fish pond.

. . . . . . . . . . . . . . . . cm

Answers 1) 19

2) 39.2

3) 1480

4) 235.2