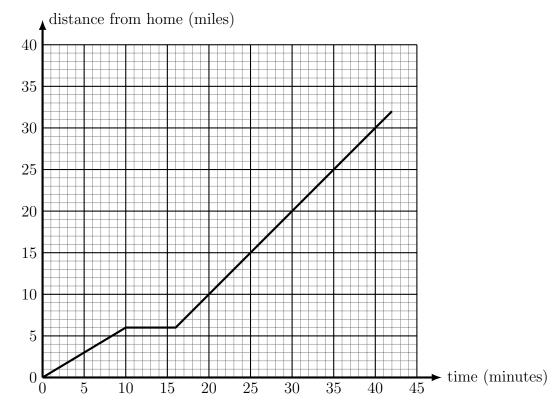
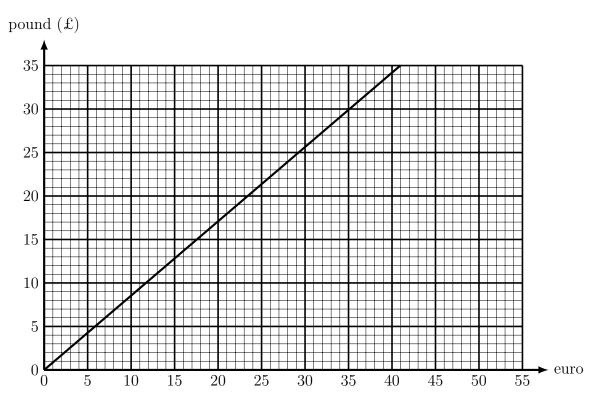
1. This distance-time graph shows Samiul's journey to work.



How far does Samiul travel to work?

..... miles

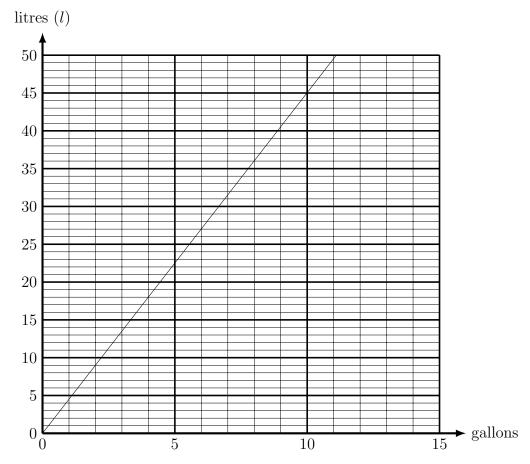
2. This graph can be used to change between euros and pounds.



How many pounds is equivalent to 33 euros?

£ .....

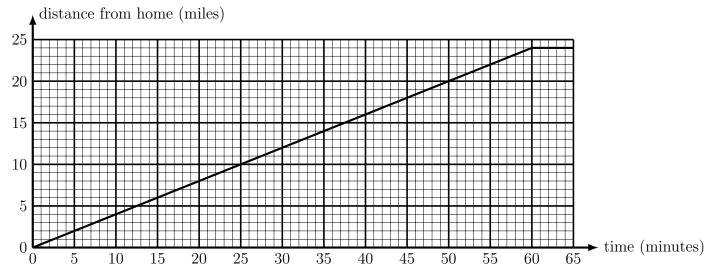
3. This graph can be used to change between gallons and litres (l).



How many litres is 8 gallons?

. . . . . . . . . . . . *l* 

4. This distance-time graph shows Ort's journey to work.



How far is Ort from home after 40 minutes?

..... miles