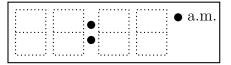
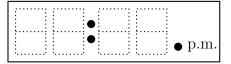
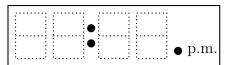
- 1. Write each time on the digital clock.
 - (a) "Half past seven"



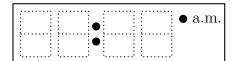
(b) "Quarter past two"




(c) "Half past eight"



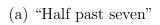
(d) "Quarter past ten"

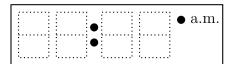


(e) "Quarter past four"




- time Read (6) Q1. (a) 07:30 (b) 02:15 (c) 08:30 (d) 10:15 (e) 04:15 Q2: (a) 11:30 (b) 06:15 (c) 09:30 (d) 03:15 (e) 01:30
- 1. Write each time on the digital clock.






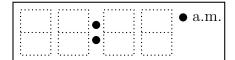
(b) "Quarter past two"



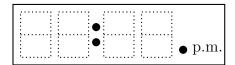
(c) "Half past eight"



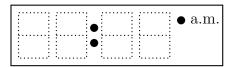
(d) "Quarter past ten"




(e) "Quarter past four"



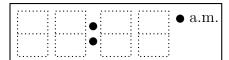
- 2. Write each time on the digital clock.
 - (a) "Half past eleven"



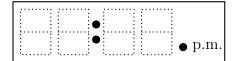
(b) "Quarter past six"



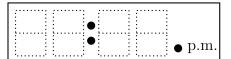
(c) "Half past nine"



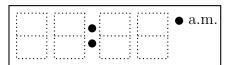
(d) "Quarter past three"



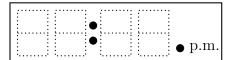
(e) "Half past one"



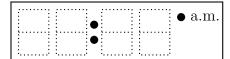
- 2. Write each time on the digital clock.
 - (a) "Half past eleven"




(b) "Quarter past six"



(c) "Half past nine"



(d) "Quarter past three"



(e) "Half past one"