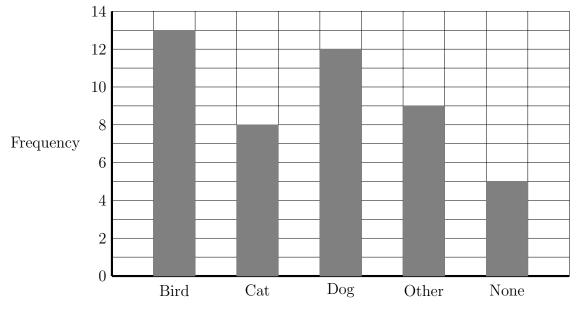
1. A tutor group was asked to say what pets they had at home.

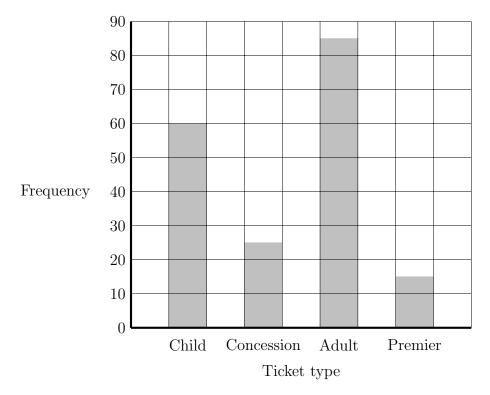
The bar chart shows this information.



How many cats are in the homes of the tutor group?

1. .....

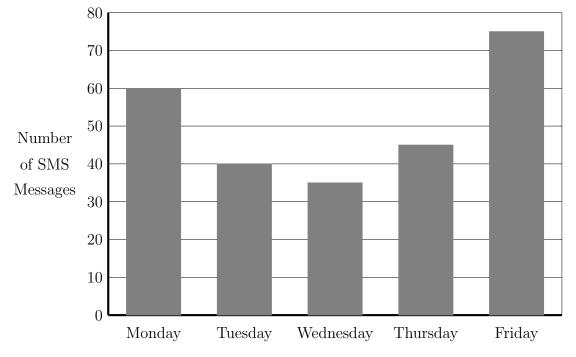
2. The bar chart gives information about the ticket types sold in a cinema yesterday.



How many tickets for child tickets were sold yesterday?

2. ....

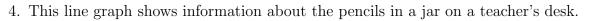
Turn over for more questions and answers




3. The bar chart gives information about the number of SMS messages Piper sent last week.

How many SMS messages did Piper send on Tuesday.

3. .....







4. ....

Answers Q1: 8, Q2: 60, Q3: 40, Q4: 8