1. Reflect theses shaded shapes in the mirror lines.

Trace the mirror line. Trace the shaded shape.

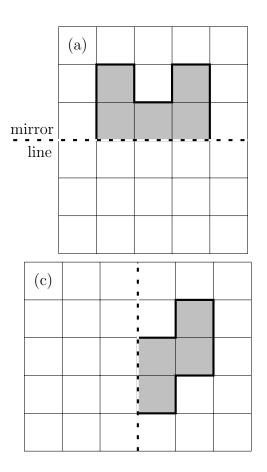
Flip the tracing paper (drawn side down).

Place the mirror line correctly.

Trace over your shape.

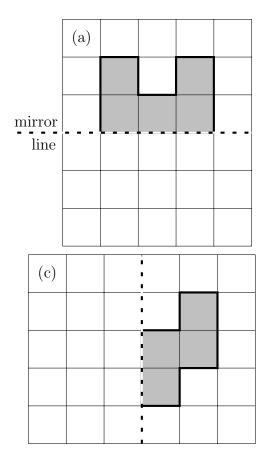
Check the shape is traced clearly enough.

(b)				
		1		



1. Reflect theses shaded shapes in the mirror lines.

Trace the mirror line. Trace the shaded shape. Flip the tracing paper (drawn side down). Place the mirror line correctly. Trace over your shape. Check the shape is traced clearly enough.



reflect (1)

2. Reflect the shaded shape in the mirror line.

You will need a pencil and a small piece of tracing paper.

Trace the mirror line (- - - -).

Trace the shaded shape.

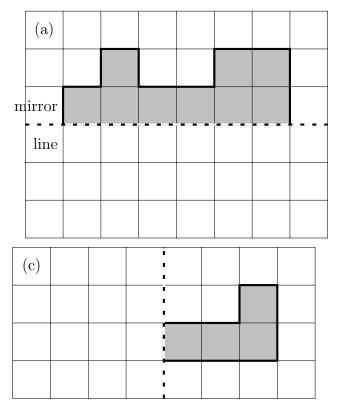
Flip the tracing paper (drawn side down).

Place the mirror line correctly.

Trace over your shape.

Check the shape is traced clearly enough.

(b)				



2. Reflect the shaded shape in the mirror line.

You will need a pencil and a small piece of tracing paper.

Trace the mirror line ($\operatorname{-}$ - $\operatorname{-}$).

Trace the shaded shape.

Flip the tracing paper (drawn side down).

Place the mirror line correctly.

Trace over your shape.

Check the shape is traced clearly enough.

(b)		i 1		

	(a)					
m	irroi	r				
	line	e				
((c)					
					1	

